

RAPPORT

ANSM'S GUIDELINE

Cybersecurity of medical devices integrating software during their life cycle

JULY 2019

This report was written by the Medical Devices, Cosmetics and In Vitro Diagnostic Devices Department.

This document is intended for DM manufacturers with software and DM software developers.

13		
14	Sommaire	
15		
16		
17	RELEVANT ABBREVIATIONS AND DEFINITIONS	F
	CONTEXT	
18		
19	FOREWORD	-
20	SCOPE OF APPLICATION	9
21	THE PRODUCTS	9
22	THE REGULATORY BASIS	10
23	DIFFERENTIATING BETWEEN SAFETY AND SECURITY	11
24	SAFETY	
25	SECURITY	
26	ASSESSMENT OF THREATS	12
27	CYBERSECURITY APPLIED TO MDIS	14
~~		
28	INFORMATION SYSTEM SECURITY (ISS)	
29	DEFINITION OF CRITERIA	
30	CLARIFICATION REGARDING DATA PROTECTION AND CONFIDENTIALITY	
31	MANAGEMENT OF RISKS IN TERMS OF INFORMATION TECHNOLOGY (IT)	
32	RISKS ANALYSIS METHODS	-
33	RISK MANAGEMENT IN TERMS OF MEDICAL DEVICES	
34	Align the two approaches of MDs and IT	
35	PRINCIPLE	
36	METHODOLOGY	19
37	RECOMMENTATIONS ARISING FROM THE RISK ANALYSIS	21
20	SOFTWARE DESIGN ACTIVITY	21
38 39	SOFTWARE DESIGN ACTIVITY	
39 40	DEFINE THE CONTEXT OF USE OF THE MD	
41	ACCES CONTROL	
42	AUTHENTIFICATION MANAGEMENT	
43	HOSTING	
44	ENVIRONNEMENT OF USE	
45	PHYSICAL SECURITY	
46	MD CONNECTED TO A NETWORK	
47	TRACEABILITY AND LOGS	
48	PROVIDE FOR MONITORING DURING THE MD OPERATION	25
49	OPERATION IN FAILSAFE MODE	
50	MD SOFTWARE DEVELOPMENT ACTIVITY	
51	CHOICE OF PROGRAMMING LANGUAGE	
52	VALIDATION METHODS	
53	SECURE STARTUP AND INTEGRITY MEMORIES AND SENSITIVE DATA	
54	MD PROTECTION MECHANISM	
55		
56	SOFTWARE VERIFICATION / VALIDATION	
57	PRODUCTION LAUCH AND VALIDATION PROCESS	
58 59	INITIALISATION — FIRST USE MANAGEMENT OF INITIAL PARAMETERS AND CONFIGURATIONS	
59 60	MANAGEMENT OF INITIAL PARAMETERS AND CONFIGURATIONS MD INTEGRITY PROTECTION DEVICE	
60 61	INCLUDE SUITABILITY OF USE / CONSIDER THE END USER	
62	INCLUDE SUITABILITY OF USE / CONSIDER THE END USER MONITORING – POST-MARKET MANAGEMENT	
62 63	MONITORING – POST-MARKET MANAGEMENT MANAGING INCIDENTS AND CORRECTIVE ACTIONS	-
63 64	MANAGING INCIDENTS AND CORRECTIVE ACTIONS METHODS FOR SOFTWARE UPDATES / MAINTENANCE	
65	WHAT TO DO IN THE EVENT OF A SECUTITY ALERT	
66	END OF LIFE FOR THE MD SOFTWARE	

67 68	END OF LIFE OF THIRD-PARTY COMPONENTS OF THE MD (OPERATING SYSTEMS, DATABASES, COTS, etc.) MANAGING THE END OF LIFE OF THE MD DATA	34
69	HARDWARE	35
70	BIBLIOGRAPHY	36
71	ANNEXE 1	37
72	LIST OF INSTITUTIONS	37
73	ANNEXE 2	38
74	STANDARDS AND REGULATORY TEXTS	38
75	ANNEXE 3	39
76 77 78	SUMMARY TABLE - RECOMMENDATIONS	39
10		

RELEVANT ABBREVIATIONS AND DEFINITIONS

AIMD	Active implantable medical device
CLOUD	Remote server whose infrastructure is managed by a third party and therefore cannot be controlled
CONNECTED MEDICAL DEVICE	Device connected directly or remotely to a health information system. This is comprised of hardware (servers, peripheral equipment, specific electronic devices), software and data (files, databases). Its activity within healthcare delivery involves performing functions related to medica treatment, medical analysis, medical monitoring, diagnostics o supervision.
DMIL	Dispositifs médicaux intégrant du logiciel
EBIOS	Method of appraisal and treatment of digital risk published by the French National Cybersecurity Agency (ANSSI).
FAILSAFE MODE	Failsafe mode denotes a specific system status which is activated upon detection of an incident, an attack or identification of a malfunction. It must have a certain number of properties, in particular the fact that it can never be modified; this mode is basic, verifiable, controllable, and unchangeable.
GRPD	Regulation (EU) 2016/679 of the European Parliament and of the Council of 27 April 2016 on the protection of individuals with regard to the processing of personal data and on the free movement of such data and repealing Directive 95/46/EC, the so-called General Data Protection Regulation
HDS	Healthcare data hosting system.
HIS	Health information system
HOT UPDATE	Ability to update the code within an application without interrupting the service.
ICT	Information and communications technology
ют	Internet of things - internet des objets : notion désignant l'interconnexior entre Internet et des objets, des lieux et des environnements physiques
ІТ	Information Technology : Technologies de l'information et de la communication (TIC) : techniques utilisées dans le traitement et la transmission des informations
IVDMIL	In vitro diagnostic medical devices integrating software
MAINTENANCE	In these guidelines, the unqualified term "Maintenance" encompasses both corrective software maintenance ("maintenance which is carried out after failure detection and is aimed at restoring an asset to a condition in which it can perform its intended function", extracted from standard BS EN 13306 X 60-319) and progressive software maintenance ("action which involves, following requests by users, for example, modifying the behaviour of or providing new functions to software").
MAJOR RELEASE	Release which adds new functionality that have an impact on the rest of the application or modify the mode of operation or user organisation.
MEHARI	Méthode harmonisée d'analyse des risques portée par l'association loi 1901 CLUSIF (Club de la sécurité de l'information français)
MIDDLEWARE	Intergiciel : logiciel créant des connexions entre différentes applications informatiques
MINOR/INTERMEDIATE RELEASE	Release that fixes bugs and/or adds new features that do not have an impact on the rest of the software and do not modify the mode of operation or user organisation.
NIS	Directive (EU) 2016/1148 of the European Parliament and of the Counc of 6 July 2016 on measures to ensure a common high level of network and information system security in the Union
NVM	Non Volatile Memory : computer memory that stores its data in the

PACS	(Picture Archiving and Communication system): system that uses archiving functions for the management of medical imaging. It enables the communication of medical imaging information via network (DICOM format) and its processing either remotely or via local area network using computers with high-definition monitors to view image-based examinations.	
РАТСН	Any set of changes to the source code or fix applied to the software configurations that are not customer-specific and have no embedded functional software development. The aim is to fix a flaw identified in the software. The notion of patch is related to the notion of vulnerabilities, in security terms.	
PGSSI-S	General Security Policy for Health Information Systems.	
RGS	General Security Framework drawn up by the French government	
SAAS MODE	Software as a Service is a concept that involves offering subscription- based use of software rather than the purchase of a licence. The resources (data, application, servers, etc.) are outsourced rather than hosted by the client.	
SNMP	Simple Network Management Protocol	
SOUP	Software of Unknown (or uncertain) Pedigree (or provenance)	

CONTEXT

In the healthcare sector more than any other area, the protection of assets and personal data cannot be
compromised. Any abuse of vulnerabilities can indeed have harmful repercussions including a direct
impact on safety of care and patient health.

In recent years, there has been a tremendous growth in healthcare-specific software and mobile
applications. Such programmes take a variety of forms, covering software for data exchange,
maintenance, remote monitoring, risk prediction or programmes for controlling medical devices.

Some of these applications or software programmes – intended by their manufacturers to be used for
 medical purposes – are classified as medical devices (MD) or *in vitro* diagnostic medical devices
 (IVDMD). They feature the CE marking under the new European regulations and fall within the oversight
 of the ANSM.

Although there is a clear regulatory framework for the introduction to the market of medical devices, the culture of cybersecurity is still very inconsistent among MD manufacturers. There are multiple reasons for this: lack of specific risk analysis, ignorance of cybersecurity requirements, failure to include cybersecurity in the MD design and development process. In addition, there are not yet any guidelines or recommendations dedicated specifically to IT cybersecurity.

Medical devices incorporating software are increasingly likely to feature network connectivity (Wi-Fi, radiofrequency, Bluetooth, etc.), and yet they are not equipped to deal with the new threats brought about by technological progress, particularly in the area of computer abuse.

110 This has led to an increased need for manufacturers of medical devices to incorporate basic 111 requirements that can guarantee a minimum level of security to combat computer abuse, and this from 112 an early stage in the product design.

113 114

84 85

The aim of this document is to provide recommendations specifically for manufacturers of medical devices in order that they take such measures as necessary to minimise the risk of attack against their MDs and thus to prevent data compromise or inappropriate use of the MDs that they introduce to the market.
 This is made possible by the implementation of best practice guidelines and appropriate standards in terms of cybersecurity.

FOREWORD

123 124 125 126 127 128	For ease of reading, the generic term " medical devices integrating software " or " MDIS " has been chosen to specify both <u>medical device software programmes and connected medical devices</u> .
129 130	Similarly, the term "cybersecurity" will denote information security against cyber threats.
131	
132	
133	
134	

35 36	SCOPE OF APPLICATION
37	
38	The products
39 40 41 42 43 44 45 46 47 48 49 50	The regulations on medical devices have been thoroughly reviewed and led to the publication on 5 May 2017 of two new regulations: one on medical devices (Regulation (EU) 2017/745 of the European Parliament and of the Council of 5 April 2017) and the other on in vitro diagnostic medical devices (Regulation (EU) 2017/746 of the European Parliament and of the Council of 5 April 2017). These two regulations came into force on May 26, 2017. They will enter into force on 26 May 2020 for the Regulation on medical devices and on 26 May 2022 for the Regulation on in vitro diagnostic medical devices, respectively, leading to the repeal of Directives 93/42/EEC (DM), 98/79/EC (DMDIV) and 90/385/EEC (DMIA). Certificates issued by notified bodies under the Directives before 26 May 2020 for DMs or 26 May 2022 for DMDIVs shall remain valid until the end of their period of validity and at the latest, for the latter, on 27 May 2024, dates on which they shall be invalidated.
150 151 152 153 154	Article 2(1) of the new regulation on MDs defines medical device as: "any instrument, apparatus, appliance, software , implant, reagent, material or other article intended by the manufacturer to be used, alone or in combination, for human beings for one or more of the following specific medical purposes:
155 156 157 158	 diagnosis, prevention, monitoring, prediction, prognosis, treatment or alleviation of disease, diagnosis, monitoring, treatment, alleviation of, or compensation for, an injury or disability, investigation, replacement or modification of the anatomy or of a physiological or pathological process or state,
159 160 161 162	– providing information by means of <i>in vitro</i> examination of specimens derived from the human body, including organ, blood and tissue donations, and which does not achieve its principal intended action by pharmacological, immunological or metabolic means, in or on the human body, but which may be assisted in its function by such means.
163 164 165	The following products shall also be deemed to be medical devices: – devices for the control or support of conception; – products specifically intended for the cleaning, disinfection or sterilisation of devices."
166 167 168 169 170 171 172 173 174 175 176 177	Similarly, the new Regulation applied to IVDMDs gives the following definition: "any medical device which is a reagent, reagent product, calibrator, control material, kit, instrument, apparatus, piece of equipment, software or system, whether used alone or in combination, intended by the manufacturer to be used <i>in vitro</i> for the examination of specimens, including blood and tissue donations, derived from the human body, solely or principally for the purpose of providing information: – concerning a physiological or pathological process or state, or – concerning congenital physical or mental impairments, or – concerning the predisposition to a medical condition or disease – to determine the safety and compatibility with potential recipients – to predict treatment response or reactions – to define or monitor therapeutic measures."
178 179 180 181 182 183	Software programmes (mobile or computer applications, embedded system and even artificial intelligence) are increasingly being proposed as medical solutions (diagnostics, monitoring, measurement, etc.). This can mean standalone software operating as a medical device in itself (e.g. a diagnostic mobile app) or in combination with a medical device (e.g. software utilising measurements from a sensor).
184 185 186 187 188 189	The MD Regulation also stipulates that software is deemed to be an active device: "any device, the operation of which depends on a source of energy other than that generated by the human body for that purpose, or by gravity, and which acts by changing the density of or converting that energy. Devices intended to transmit energy, substances or other elements between an active device and the patient, without any significant change, shall not be deemed to be active devices.
190 191 192	Examples of medical device software Standalone software:

194 mobile apps for the assessment of potentially cancerous moles 195 mobile app for the personalised calculation of insulin doses 196 197 MDs that use software for their operation and monitoring: pacemakers, infusion pumps 198 199 monitoring or anaesthesia station 200 201 The regulation stipulates that "software for general purposes (for example, general administrative 202 software used to manage the patient medical records), even when used in a healthcare setting, or software intended for life-style and well-being purposes is not a medical device." In effect, it is not the 203 environment in which the software is used that determines the MD status. The notion of general purpose 204 205 software precludes tools such as Excel (except macro coding for medical purposes). For the time being, 206 the notion of lifestyle/wellbeing permits the creation of apps for sport, quantified self, quality of sleep, for 207 example, without any of the constraints inherent to CE marking. 208 209 Examples of non-medical devices 210 software categorised as monitoring physical condition, coaching 211 wellbeing products that are not MDs (connected bracelet) 212 _ compliance software 213 Other examples of software and mobile apps used to illustrate the regulatory framework are available 214 on the ANSM website: www.ansm.sante.fr. 215 216 The European Regulations have been modified in line with technological developments and 217 218 medical devices incorporating software, or MDIS, are taken into account in the definition of products 219 220 The regulatory basis 221 222 223 224 In order to achieve compliance with the regulation, the medical devices incorporating software¹ must 225 fulfil certain criteria. 226 227 In particular, Annex I of the new Regulations defines the general requirements in terms of safety 228 and performance. Some of these specifically refer to MDIS. 229 230 Article 14.2 states that the devices shall be designed and manufactured in such a way as to remove 231 or reduce as far as possible (...) the risks associated with the possible negative interaction between 232 software and the IT environment within which it operates and interacts. For example, software linked to 233 a PACS system. 234 235 Article 14.5 states that devices that are intended to be operated together with other devices or 236 products shall be designed and manufactured in such a way that the interoperability and compatibility are reliable and safe. 237 238 Point 17 of the essential requirements is dedicated specifically to MDIS. It states that their design must 239 ensure repeatability, reliability and performance in line with their intended use. Measures must be taken 240 to eliminate or reduce as far as possible all risk or impairment of performance of these devices. The 241 following elements are detailed: 242 Article 17.1: Devices that incorporate electronic programmable systems, including software. or software that are devices in themselves, shall be designed to ensure repeatability, reliability 243 and performance in line with their intended use. In the event of a single fault condition, 244 245 appropriate means shall be adopted to eliminate or reduce as far as possible consequent risks 246 or impairment of performance. ¹ https://www.ansm.sante.fr/Dossiers/Dispositifs-medicaux/Qu-est-ce-qu-un-dispositif-medical/(offset)/0;

- Article 17.2: For devices that incorporate software or for software that are devices in themselves, the software shall be developed and manufactured in accordance with the state of the art taking into account the principles of development life cycle, risk management, including information security, verification and validation.
- Article 17.3. Software referred to in this Section that is intended to be used in combination with mobile computing platforms shall be designed and manufactured taking into account the specific features of the mobile platform (e.g. size and contrast ratio of the screen) and the external factors related to their use (varying environment as regards level of light or noise).
- Article 17.4. Manufacturers shall set out minimum requirements concerning hardware, IT networks characteristics and IT security measures, including protection against unauthorised access, as necessary to run the software as intended."
- 258 The Regulation also demands detailed documentation on the software.

259 Article 6.1 of the Annex II concerns software verification and validation, describing the software design and development process and evidence of the validation of the software, as used in the finished device. This information shall typically include the summary results of all verification, validation and testing performed both in-house and in a simulated or actual user environment prior to final release. It shall also address all of the different hardware configurations and, where applicable, operating systems identified in the information supplied by the manufacturer.

The European Regulations clearly set out the requirements for software, and additional information that was not included in Directives 93/42/EC, 98/79/EC and 90/385/EEC relating to MDs, IVDMDs and AIMDs. Within this context, manufacturers will need to apply more restrictive CE marking procedures, with a more prevalent obligation to manage a quality management system and a post-market monitoring system.

Differentiating between safety and security

In order to broach the issue of safeguarding medical devices incorporating software, we first need to set
 out definitions of two fundamental concepts: safety and security.

277 Often confused, the two concepts differ according to the nature of the risks that they combat.

SAFETY

265

266

267 268

269

270 271

272 273

276

278 279

280

289 290

The operating safety of a medical device entails ensuring that it operates correctly and preventing random and unintentional risks. Safety also encompasses user error.

The operating safety of a computer system is defined as the property that enables its users to place reliance in the service delivered². Obtaining a safe system of operation involves using a combination of methods that seek to counter *faults*, either internal or external, that could lead a system failure to occur. *For example, ensuring that an infusion pump dispenses at the programmed flow rate, with the precise dose intended by the manufacturer.*

SECURITY

Security entails ensuring that the MD is protected against outside attacks that could compromise the operation of the MD³. *Example, hacking an infusion pump and gaining remote control of the programming function could lead to unwanted product dispensing or modification of flow rates.*

The key difference between safety and security therefore lies in the nature of the faults envisaged. Operating safety mainly involves *accidental faults*. Security includes *intentional faults*, i.e. those created with malicious intent. This is a fundamental difference. A system can effectively be operationally safe because the probability of an adverse event occurring is deemed negligible; this same system will not

² "Sûreté de fonctionnement des systèmes informatiques", J.-C. Laprie, B. Courtois, M.-C. Gaudel, D. Powell, 1996

³ http://docplayer.net/32998797-Study-on-safety-of-medical-devices-software.html

necessarily be *secure*, because an attacker will specifically seek to trigger the adverse event. A secure
 system must deliver the expected services (i.e. fulfil its specifications), and this service *only*.

The notions of security and safety are obviously not mutually exclusive. The methodologies recommended in the area of operating safety also satisfy various requirements in terms of security. It is indeed vital to take into consideration the intentional nature of faults during the risk analysis phase of the secure system design process. It is still worth stressing that whatever safety and security measures are introduced, the medical safety of a device is an absolute prerequisite. This must remain the case throughout the entire life cycle of the medical device.

Inclusion of the security recommendations comes in addition to the recommendations on device safety
 and quality.
 and quality.

Operating safety is not covered within the scope of this document. It only deals with the notion of security.

Assessment of threats

The growth of connected objects for medical use, alongside the deployment of telemedicine, are the main new vulnerabilities. They expose the population to new threats. Their impact is not solely individual but can also affect an entire population.

Security measures for a MD may therefore aim to protect the MD not just as the *destination* of an attack
 but also as the *relay or entry point* of an intrusion into the information system of the host healthcare
 facility.

• Attacks that target the MD itself are intended to modify/alter its operation or its availability.

- Attacks on the availability of the device: denial of service, such as overloading the MD with requests which then overwhelm and block the network, unauthorised access, loss of patient data, excessive power consumption which depletes the battery,
- Attacks on the integrity of the device: modified data, altered device operation (loss of control, slowed response, disruption to patient care, etc.), encryption of data rendering it inaccessible, physical destruction
- The aim of attacks that target the MD as an entry point is to alter the operation of the infrastructure.
 - o disrupted operation of the medical device from the HIS or its network, and vice versa.
 - disrupted operation of the device due to electromagnetic disturbance (refer to electromagnetic compatibility standards - European Directive 2014/30/EU)
 - capture or modification of the data exchanged between the medical device and the HIS.
- 342 Examples of attacks

307

311 312

313 314

315 316 317

321

326

327 328

329

330

331

332

333 334

335

336

337

338

339

340

341

In recent years, a number of French healthcare facilities have been targeted by large-scale cyberattacks.
In 2015, the IT system of the Valence radiotherapy department was hacked, allowing access to the patient data held on the medical devices. Radiotherapy treatments were suspended for 24 hours⁴.

In 2016, a number of faults on connected medical devices were identified. An insulin pump with a Wi-Fi
 function was withdrawn from the market by Johnson & Johnson due to a security vulnerability that made
 it possible to hack into the device⁵.

That same year, security vulnerabilities were identified in connected implantable MDs manufactured by St Jude Medical. The security vulnerabilities, if exploited, allowed an authorised person to access the device and to modify the pacemaker programming commands by rapidly depleting the battery of the

⁴ "Cyberattaques : les établissements de santé tentent de se protéger", Marion Guérin, 23/10/2015

⁵ https://www.jnj.com/innovation/johnson-and-johnson-leading-fight-to-prevent-cyberattacks

implanted device or by administering inappropriate shocks that could cause patient death. A software
 update was ordered by the FDA⁶.
 355

Medical devices have undergone tremendous technological progress over recent years, with the development of data exchange, monitoring, risk prediction and control software.
 These developments have been rapidly incorporated in day-to-day medical practice without the associated risks being fully controlled. Even though manufacturers are able to guarantee product safety in terms of biological safety and clinical efficiency, there is still a lack of any specific culture relating to cybersecurity.
 The European Regulations now introduce security and performance requirements specific to MDIS. The Regulations do not explicitly refer to or elaborate on the notion of cybersecurity, but

application of these new rules, alongside the continuing development of technology and connectivity, do pave the way for the introduction of a new approach to risk management and system security on the part of manufacturers. These provisions can be taken into consideration at an early stage and set as a requirement in the product specifications.

⁶ https://www.fda.gov/MedicalDevices/Safety/AlertsandNotices/ucm535843.htm

Cybersecu	JRITY APPI	LIED T	o MDIS		
Information system secu	rity (ISS)				
Cybersecurity is understood to mean "The ensure the integrity and availability of a ML by this MD against the risk of targeted attac	D and the co	onfident			
Availabil Accessibility Continuity	ity	Conf	identiality		
Resilience	Securi criteri	100 C			
Integrit	Ŷ	A	uditability Trac	eability	
Sigure 1. Priority criteria for cybersecurity	,		Proof		
DEFINITION OF CRIT	ERIA				
Availability is the ability of a system to resources) under predefined conditions performance and response times. Attacks of service attacks. Resilience is the ability of a where relevant) under adverse conditions, a	of operation on system av system to co	n and vailabili ontinue	maintenance, w ity are generally to operate (by o	vithin the constrai categorised as de perating in failsafe	ints of enial of
Confidentiality is the property of informatio duly authorised to have knowledge of it: res				uals, entities or proc	esses
Integrity is the property of a system or of in deletion. Where data integrity cannot be gu channel), it must be possible to detect the i	aranteed (fo	or exam			
According to the French General Security confidentiality are the baseline objectives to				availability, integri	ty and
There is one additional criterion termed au the operations performed on the protect information) and to ensure the operability o recording actions by date in a log file.	ed assets (for exa	ample, access	or attempted acc	ess to
CLARIFICATION REG	GARDING	DATA	PROTECTI	ON AND	
Data confidentiality within the sense of "pro of medical devices. A number of guidelines					cturers
7 <u>https://www.ssi.gouv.fr/uploads/2014/11/RGS_v-2-0</u>	B3.pdf				

- 422 Manufacturers will be able to refer in particular to the French **General Security Framework** (RGS) 423 which includes an appendix setting out the requirements relating to the security activity "confidentiality"⁸. 424
- By way of example, the guidelines state that "all connected devices must have an onboard data encryption mechanism in order to guarantee the confidentiality of personal medical data when being stored or transferred". The General Data Protection Regulation (GDPR), which entered into effect on 24 May 2016 and came in application on 25 May 2018, provides a clear definition of personal data and lays down provisions to protect it. As confidentiality and data protection are already tightly regulated by the GDPR, the issue will not be covered further within this document.
- Confidentiality and data protection in the context of privacy protection are already largely regulated by the GDPR, so this issue will not be discussed further in this document. On the other hand, the notion of confidentiality in the sense of protecting read data against unauthorized disclosure and protecting access to technical elements will be developed in this document.
- 436 437

The ANSM recommendations will focus mainly on the availability and integrity of MDIS, where a malicious attack could have harmful repercussions on patient health.

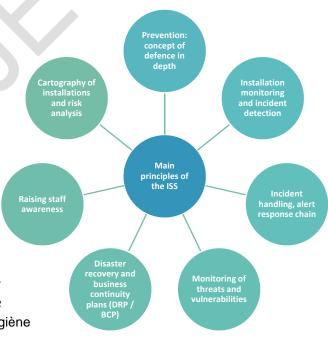
438 439 440

441 442

469 470

Management of risks in terms of information technology (IT)

- Information system security (ISS) is based on a
 number of key principles. It entails preventing the
 unauthorised use, misuse, modification, silent
 copying or hijacking of the information system
 [♥Fig. 2].
- 449 In France, the National Cybersecurity Agency
- (ANSSI)⁹ is responsible for protecting national
 information systems and for verifying the application
- 452 of relevant measures.
- The ANSSI provides a set of good practice
 guidelines and recommendations¹⁰ intended for
 information security professionals and the general
 public in order to raise awareness of the different
 methodologies for digital security.
- 458 459 Examples of guidelines available:
- 460 -<u>Recommendations for choosing controlled firewalls in</u>
 461 Internet-exposed areas¹¹
- 462 -<u>Recommendations for setting up system partitioning</u>¹²
 463 -Cartography of the information system-Guide hygiène 464 informatique.¹³
 465
 466
 467
 468



Section 2. Main principles of ISS

RISKS ANALYSIS METHODS

- ⁸ https://www.ssi.gouv.fr/uploads/2014/11/RGS_v-2-0_Corps_du_texte.pdf;
- http://references.modernisation.gouv.fr/sites/default/files/RGS_fonction_de_securite_Confidentialite_V2_3.pdf;
- http://references.modernisation.gouv.fr/sites/default/files/RGS_PC-Type_Confidentialite_V2_3.pdf
- 9 https://www.ssi.gouv.fr/en/

¹² https://www.ssi.gouv.fr/uploads/2017/12/guide_cloisonnement_systeme_anssi_pg_040_v1.pdf (in French)

¹⁰ Link: https://www.ssi.gouv.fr/administration/bonnes-pratiques/

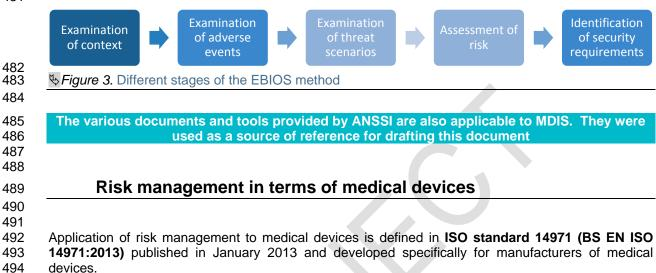
¹¹ https://www.ssi.gouv.fr/guide/recommandations-pour-choisir-des-pare-feux-maitrises-dans-les-zones-exposees-a-internet/ (in French)

¹³ https://www.ssi.gouv.fr/uploads/2017/01/guide_hygiene_informatique_anssi.pdf

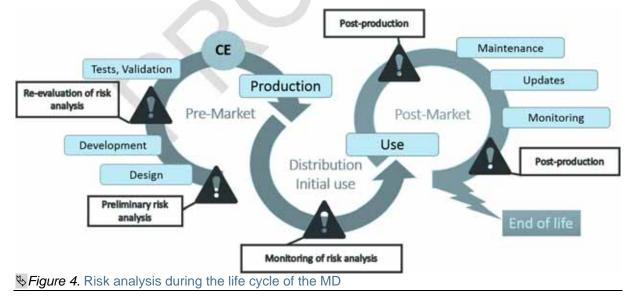
There are several methods of ISS risk analysis (MEHARI, EBIOS), based on identifying the critical assets to be protected. These assets are the elements which could, if attacked, have consequences for assets or persons.

The ANSSI has developed a methodology for analysing and managing risk known as **EBIOS**¹⁴ [Fig. 3]. It is used to evaluate risks, to assist with risk handling by specifying security requirements to be implemented, to prepare the security records required for risk acceptance and to provide all information as relevant for communication regarding risk.

This method is also applicable to medical devices.



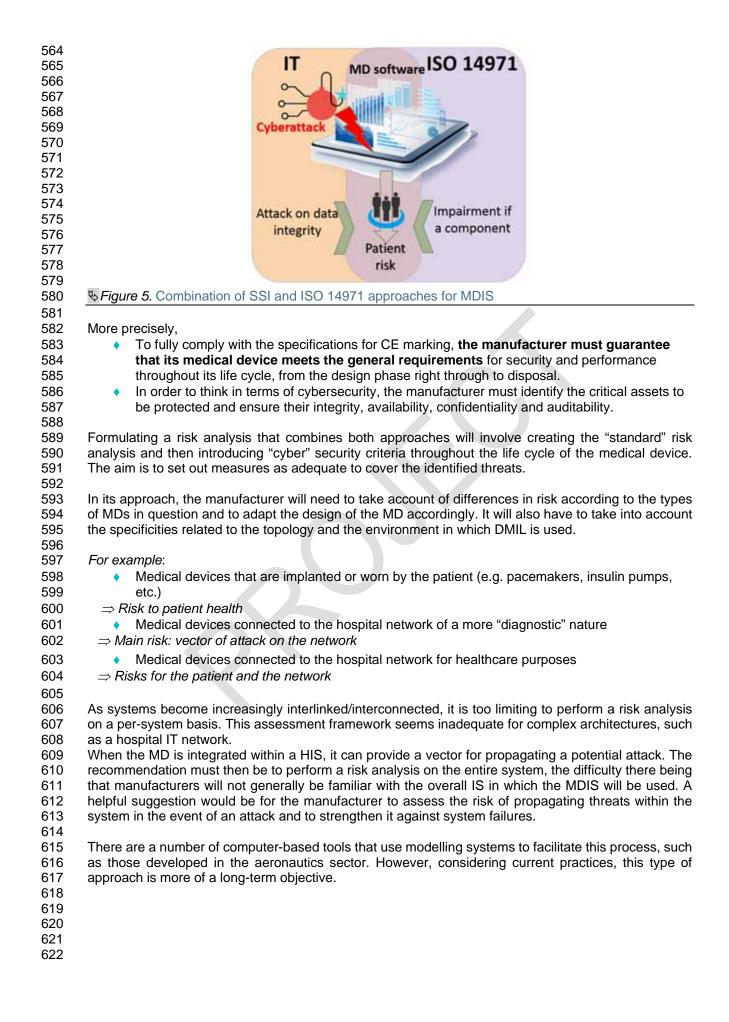
It covers risk management processes focussed mainly on the patient, but also the operator and other persons and equipment, as well as the environment of use. Risk analysis is performed at the different stages in the life cycle of the medical device [\clubsuit Fig. 4].



According to ISO standard 14971, the manufacturers must, for a given medical device, within a context of use as defined by the manufacturer itself, assess the vulnerabilities that are present and determine the potential impact that could result. This covers vulnerabilities in both hardware and software, loopholes in procedures and also issues related to human aspects.

¹⁴ https://www.ssi.gouv.fr/guide/ebios-2010-expression-des-besoins-et-identification-des-objectifs-de-securite (in French)

508 509 510 511 512 513 514 515 516 517	 Once an event is identified, they determine the acceptable level of risk by defining the risk tolerance threshold. Acceptance of risk is analysed in respect of the risk-benefit ratio. A risk is acceptable if: it is controlled as far as is possible, reduction of the risk does not alter the overall risk-benefit ratio it presents a favourable risk-benefit ratio, and post-market surveillance measures are provided for.
518	For example:
519	\blacksquare Death – irreversible harm \Rightarrow unacceptable,
520 521 522	If Reversible harm \Rightarrow possible acceptability if the medical benefits outweigh the overall residual risk, If Damage to brand image, financial loss \Rightarrow acceptable if below a set threshold
523 524 525 526 527	Next, they plan the measures to be introduced in order to minimise the resulting potential impact. The introduction of measures serves to ensure the continuity of functionality at an acceptable level. The definition of risk reduction measures is documented in a risk management plan and a software security report.
528 529 530 531 532 533 533 534 535 536	 The Risk Prevention plan is formulated as follows: Assess the vulnerabilities of the MD Software throughout the life cycle: Assess the threats relating to Confidentiality/Availability/Integrity in line with the vulnerabilities and critical functions assessed. State the requirements for counter-measures and security for all threats assessed. Align with the Software Development Plan and the Risk Management Plan. Serve to formulate the Software Security Report verifying the inclusion of security requirements.
537 538 539 540 541 542 543 544	 The Software Security Report must: Assess the activities relating to the security of the software. Assess whether the security requirements set out in the Threat Prevention Plan have been taken into account. Determine and provide an opinion on the security of the software Align the two approaches of MDs and IT
545	
546 547	PRINCIPLE
548 549 550 551 552	In order for the risk analysis and management methodology used for information systems to be applied specifically to MDIS, we need to establish a common language. Effectively, there is a difference in culture between the world of MDs and the world of information system security that needs to be taken into account when formulating a security system.
553 554 555 556 557 558	 In the world of ISS, the risk is a combination of a threat and the consequential losses that could result. The threat is a feasible scenario and the losses are estimated in terms of damage to basic needs/assets. In the world of MDs, the manufacturer must prove that the potential risks associated with the use of the medical device are acceptable in terms of the benefit to individual patients.
559 560 561 562 563	In order to integrate the risks associated with cybersecurity, the idea is to recommend that manufacturers perform a risk analysis that combines both approaches: risk analysis in ISS and ISO 14971 [&Fig. 5].



623 624	METHODOLOGY
624 625	Compliance with security requirements is part of the general framework of a standard quality
626	management system (BS ISO 13485: 2016), with the following elements in addition:
627	management system (Do 100 13403. 2010), with the following elements in addition.
628	1. Identify the assets and property/goods to be protected
629	in other words, draw up a list of critical assets to be protected and set out the security objectives
630	for these assets.
631	 In the case of an MD as the target of an attack, these are the assets which, if attacked, can
632	have a negative impact on patient care.
633	 In the case of an MD as a point of entry, these are the assets which will cause impairment to
634	the operation of the infrastructure.
635	• · · ·
636	The assets to be protected are, as a minimum:
637	o Firmware
638	 Medical configuration: for example, in terms of the control process for the injection
639	sensor, this is the rule which measures the quantity to be injected / calculates the flow
640	rate, etc.
641	 Cryptographic keys
642	• Event logs
643	 Patient data
644 645	2 Define a convrity objective for each of the constain terms of integrity confidentiality
645 646	2. Define a security objective for each of the assets in terms of integrity, confidentiality,
646	availability and traceability and the security functions to be implemented in order to reach
647	this security objective.
648	
649	Once the critical assets have been identified, the manufacturer must define the potential vulnerabilities,
650	dangers and associated risks (impact analysis on priority criteria). This step provides an overall picture
651	of the full set of protection measures to be put in place.
652	
653	The approach will proceed as follows:

653 The approach will proceed as follows:



- There are a number of existing approaches to guarantee integrity, availability, confidentiality and auditability:
- 658 prevent: avoid the existence or emergence of vulnerabilities;
- 659 **block**: stop an attack from reaching sensitive or vulnerable elements;
- 660 limit: minimise the consequences of an attack;
- 661 detect: identify an intrusion in order to provide an attack response (traceability);
- 662 **repair**: have the means to return the system to normal operation following an attack (notion of resilience).

675 For example

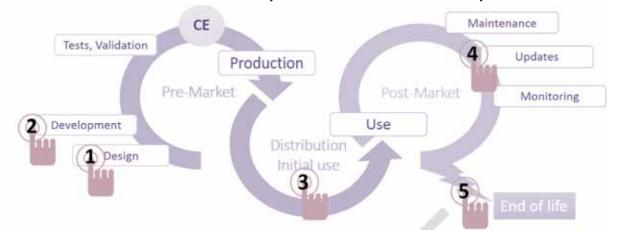
Assets to be protected	Security objectives	Protection systems
Medical configuration	Integrity and confidentiality	 Limit Data signature Block Memory encryption Limit Management of permissions (initialisation / first use / modification)
<i>Firmware</i> (operating software, system software)	Ensuring integrity within the context of an update, for example	- Block Secure boot sequence for the MD linked to a verification process for the firmware's cryptographic signature
Cryptographic keys	Integrity, confidentiality and traceability	- Prevent Protect the secrecy of keys, do not move them
Event log	Integrity, confidentiality and traceability	 Limit Regular backups, troubleshooting, troubleshooting
Patient data	Integrity and confidentiality	 Block Encryption Limit Collect only essential data

The aim of these recommendations is to guide manufacturers in their approach to cybersecurity of medical device software, from initial development through to introduction to the market, usage and post-market monitoring.
They seek to set out the key principles without expanding on the technical details, which would otherwise quickly render this document obsolete given the rate at which both medical devices and attacks can develop.
Based on the elements set out earlier, the document focuses on the analysis and risk methodologies developed in the world of MDs and the world of ISS. The key issue is to reach a

minimum acceptable level of risk. These provisions are part of an approach to implementing a quality management system (QMS). The specific points relating to cybersecurity should be specified.

RECOMMENTATIONS ARISING FROM THE RISK ANALYSIS

 The recommendations are divided into five key areas based on the software life cycle:



Given the diverse range of products and usages, this is a standard list of general recommendations for all MDIS: MDs, IVDs and AIMDs. However, certain recommendations may not be applicable. The recommendations are summarised in appendix A3.

Software design activity

GENERAL PROVISIONS

[R1] Risk analysis

This is fundamental. The risk analysis will be the basis used to determine and justify all subsequent measures set up to ensure the protection of the MD and its environment. It is the first and foremost of all the recommendations. All the other recommendations will stem from the risk analysis (see section II).

[R2] It is recommended to ban security by obscurity

The security of a system should not rely on the secrecy of its design or implementation. It must be assumed that an attacker can always gain access to the internal operation of a medical device, particularly to its source code (*e.g. using reverse engineering techniques*), its algorithm secret or protocol.

- **[R3]** It is recommended to minimise the data used by retaining only those software components that
 are strictly necessary for the correct operation of the medical device. Deleting unnecessary components
 is one way to reduce the surface of vulnerability exposed by the medical device.
- 741 It is also recommended that the manufacturer makes the security aspect of the MDIS less complex. For
- this, the software can be segmented into critical zone and non-critical zone. Only those zones identified
- as critical will need to meet the minimisation requirements.

[R4] It is advisable to establish a policy for managing purchasing, software components and
 subcontracting (Acceptance Check). For example, for SOUP-type software, the usage must be justified
 and a security assessment must be performed and taken into consideration.

[R5] It is suggested to provide for remedial action (return to secure operation) from as early as the
 product design phase. *For example*, update firmware and secrecy (cryptographic keys).

- **[R6]** It is proposed to apply the principle of least privilege to all active components of the medical device.
 Endeavour to restrict privileged processes to an absolute minimum.
- For example:

756 757

762 763

764

767

768 769 770

771

784

785

786

790 791

792

800

- Access to a device via an authentication badge defining the associated rights and privileges.
- 754 Limit access to the administrator account
 - DEFINE THE CONTEXT OF USE OF THE MD

758 [R7] The intended usage is a key element to consider at the statement of requirements stage. It is
759 recommended to find a balance between the user authentication process and the context of use.
760 For example, MD software used in an emergency context need not require the same authentication
761 process as software used in a non-emergency context.

[R8] It is suggested to take into consideration the environment of use from as early as the design phase in order to identify appropriate control systems.

For example, the requirements for accessibility will not be the same for software used at home and software used within a healthcare facility.

ACCES CONTROL

[R9] It is recommended to clearly define the roles and privileges of stakeholders/users: users must not all have the same access permissions. Access will depend on their user roles.

- The privileges granted to users can be restricted to the minimum level required to fulfil the functions
 of their specific role
- ii. User access permissions can be organised according to roles/profiles (administration,
 maintenance, etc.)
- iii. Access to the data export functions on the connected medical device may be restricted to dulyauthorised persons.
- iv. Access to the software update functions or modification of sensitive parameters may require strong
 authentication. Any validation tasks within these contexts may require two-step confirmation
- v. A connected medical device could include a user authentication function based on named accounts. User workstations may need to be protected for confidentiality and integrity.
- 782 Depending on the features and usage of the MDIS, a hardware (badges, chips) or multi-factor 783 authentication policy could be introduced:
 - a. Physical media (badge, smart card)
 - b. Fingerprint (biometric information)
 - c. Login/Password

787 Stringent precautions may be taken when using a password system. The password may be strong 788 (minimum number of characters, special characters, regular password change, etc.) and secure 789 (monitor the number of failed attempts, limited renewal period, inability to reuse old passwords, etc.).

AUTHENTIFICATION MANAGEMENT

[R10] It is recommended to regulate access to data and system components through prior
 authentication: authentication of users on the system, authentication of software, authentication of a
 message sent to or received by the MD, etc.

For example: authenticate before accessing a DMIL at the hospital 797

[R11] An authentication process can be established in accordance with the context of use of the MD.
 For example: reduce the authentication of DMILs used in an emergency context

801 The recommendations set out below may be followed when setting up authentication mechanisms.

i. Access to the connected medical device system may require prior authentication depending on theMD usage

804 ii. The date of last login to the connected medical device system could be shown during the user login 805 process

806	
807	HOSTING
808 809	[R12] Hosting should be addressed as a measure of risk control. There is a minimum requirement level
810	to be reached for data security.
811	The manufacturer can therefore set minimum conditions for hosting the MDIS (service proposal or
812	subcontracting). Its recommendations for hosting the MD software in accordance with the risk analysis
813	should be stated to users and made clear in its documentation. For example:
814	 Either the MD software communicates with local or shared servers
815	e.g. a healthcare facility can host the application locally and provide other healthcare facilities with
816	access to it
817	- The MD software uses external servers, passing through data hosting providers that offer this specific
818	service (e.g. OVH, Amazon etc.).
819	
820 821	The hosting sector is tightly regulated. Manufacturers may need to refer to the regulation on certification of Health Data Hosting Providers (HDS) ¹⁵ .
822	The DGOS (French Directorate-General for Care Provision) has published a handbook on cybersecurity
823	for use by directors of healthcare facilities ¹⁶ . The NIS ¹⁷ Directive published in the Official Journal on 19
824	July 2016 seeks to "improve the ability to resist cyber-attacks" for organisations providing "essential services" or operators of essential services such as healthcare settings.
825 826	services of operators of essential services such as healthcare settings.
827	For example: if a manufacturer wishes to store data in the cloud, it should be vigilant about how the
828	data is stored and refer to relevant regulations or to documents that set out the cloud safety.
829	If a manufacturer sells a set of services related to an MD, it may comply with the regulations relevant
830	to those services; for provision of a health data hosting service, the manufacturer should comply with
831	the HDS Regulation.
832	
833	ENVIRONNEMENT OF USE
834	
835	[R13] The intended environment of the MDIS is understood to mean the software elements in which it apprentice and with which it interacts (apprentice systems, healthcare facility patwork, etc.)
836 837	operates and with which it interacts (operating systems, healthcare facility network, etc.). It is recommended that the MD be as autonomous as possible in terms of its security. To achieve this,
838	the number of hypotheses within the environment should be kept to a minimum (general safety and
839	performance requirement 17.4. of Annex I of the DM and DMDIV Regulations).
840	
841	The manufacturer should state the hypotheses within the environment for secure operation of its device.
842	These security hypotheses should be satisfied by the operating environment of the MD. They can not
843	be excessive, however. The manufacturer cannot base the safety of his DMIL exclusively on the safety
844	of the environment. It should research the intended environment of its MD and recommend a minimum
845	requirement in terms of compatibility.
846	For example: during updates, it should have a process in place to verify the authenticity and integrity of the firmware
847 848	
849	[R14] The correct operation of the MDIS cannot hinder or impede the application of security
850	requirements within the MD software's operating environment (e.g. prevent the hospital from updating
851	its IT equipment to Windows 10 on the pretext that a MD software only operates under an obsolete
852	version of Windows XP).

¹⁵ L.1111-8 of the French Public Health Code Link: esante.gouv.fr > Labels et Certifications heading > Hébergement des données de santé (in French) https://www.ssi.gouv.fr/uploads/2014/12/secnumcloud_referentiel_v3.0_niveau_essentiel.pdf https://esante.gouv.fr/labels-certifications/hebergement-des-donnees-de-sante

¹⁶ Link: https://solidarites-sante.gouv.fr/IMG/pdf/dgos_memento_ssi_131117.pdf (page 18)

¹⁷ Directive (EU) 2016/1148 of the European Parliament and Council of 6 July 2016

[R15] In accordance with the requirements relating to the quality management system¹⁸, the
 manufacturer is also encouraged to determine the compatibilities between software and hardware. To
 reiterate, such incompatibilities should at least be managed and controlled and at best be kept to an
 absolute minimum. An incompatibility is effectively a potential hindrance to security.

857 For example,

863 864

865

868 869

870

881

889

890

858 If correct operation under a new version is not guaranteed, this is not acceptable. 859

[R16] The environment should be made physically and logically secure depending on the medical devices (computer-type workstations, command consoles, medical device at patient home / outpatient setting, mobile MD) through the use of protective measures such as:

- Encryption of sensitive data (identified by prior risk analysis)
- Providing for the possibility of network partitioning to counter any digital attack from the outside
- Having regulated and secure access (badge, login/password, etc.)
- Recommending a stable environment: the medical device must be relatively autonomous in terms of security (secure network access)
 - Using anti-virus (this will be dependent on the MDIS in question); effectively, the use of antivirus is not systematically recommended in all contexts).

[R17] Depending on the nature of the MDIS and the relevant level of security to be achieved, the user
 workstations for connected devices must provide security that can detect and respond to potential
 attacks using malicious code. In this sense, software used specifically for managing connected devices
 installed on user workstations must be compatible with security solutions that counter malicious code.

[R18] Depending on the nature of the MDIS, a set up operating system hardening in order to block or hinder any attempts to execute arbitrary code or illegitimate programmes on the MDIS can be implemented or proposed (dedicated memory segments, mutually exclusive permissions for modification and execution, protective mechanisms for the process execution stack, layout randomisation for memory storage, etc.).

[R19] Depending on the MD type and the degree to which it is integrated within a more complex system,
it is recommended to propose partitioning mechanisms. For example, in the event of a successful attack
on the MDIS, a software integrity check should be performed and measures must have been foreseen
to prevent the attack propagating to the entire system.

-partitioning between the graphical interface and critical data, partitioning between the DMIL software
 and the rest of the network

PHYSICAL SECURITY

[R20] It is suggested to set up measures to ensure the physical security of the device (physical access).
The physical elements in which the device operates and with which it interacts (e.g. access to a service port on a medical device) should be protected and be usable by authorised persons only, etc. This will depend on the type of medical device.

895 **Example**: lock protecting access to the connected medical device, premises, systems 896

897 898

898 899

900 901 **[R21]** The documentation for the connected medical device should contain an exhaustive matrix of the network data streams (protocol types, origin/destination of data streams, addressing scheme, etc.).

MD CONNECTED TO A NETWORK

902
 903 [R22] The connected devices may include security measures for filtering the data exchanged on the
 904 networks (protocol types, origin/destination of data streams, etc.). Accordingly, the software installed on
 905 workstations used specifically to manage the connected devices should be compatible with the security
 906 solutions for network filtering such as personal firewall.

¹⁸ ISO Standard 13485:2016, Medical devices – Quality management systems – Requirements for regulatory purposes

908 **[R23]** When implementing wireless communications, for example, the connected medical device should 909 be compliant with current good practice requirements. For details regarding Wi-Fi mode, refer to the 910 relevant reference documents available on the ANSSI website: Good practice: securing Wi-Fi access19.

912 **[R24]** From as early as the design phase, and depending on the medical purpose, it is recommended 913 to provide for the option of isolating the MD software from the network or from all communication 914 channels in the event of an attack or threat. This provision should not affect the availability of the MD. 915

916 [R25] It is suggested the option of using a virtual private network (VPN) to safeguard the logical

917 security that exists within a local network. This is not applicable to all types of MDIS.

For example, in the case of a DMIL used in a patient's home, use of a VPN between the DMIL at

919 home and the hospital to protect the data exchanged.920

921 Reference could be made to the details of standard BS EN 50159 on Safety-related communication in 922 transmission systems, which recommends the following defences:

- i. Sequence number (anti-replay)
- ii. Time-stamping (anti-replay)
- 925 iii. Time-out

907

911

923

924

926

930

931

932

939 940

- iv. Source and destination identifiers (= authentication)
- 927 v. Return message (integrity)
- 928 vi. Identification procedure
- 929 vii. Security code
 - viii. Cryptographic techniques²⁰.

[R26] All communications may be secure. To achieve this, mechanisms should be defined to ensure:

- i. Baseline criteria: integrity, confidentiality (e.g. use of encryption key)
- ii. Non-rejection of communications (depends on the MD and the context of use)
- 935 iii. Authenticity of communications
- iv. Data exchanges between the connected medical device and the environment. The latter must be
 compliant with the security requirements set by the Shared Health Information Systems Agency
 (ASIP) in its guidelines on interoperability of Health Information Systems (HIS).

TRACEABILITY AND LOGS

941 [R27] The connected medical device could include a local logging function that can trace all access to
 942 the connected medical device and all events, particularly those that could have a critical impact on its
 943 operation.

945 **[R28]** It is proposed that the manufacturer indicate in his documentation the procedures for 946 implementing logging, particularly the medical device's log storage capacity and the recommendations

947 for backing up and using the logs.

948 These elements should be protected in terms of integrity.949

PROVIDE FOR MONITORING DURING THE MD OPERATION

952 **[R29]** The connected medical device should include a self-monitoring function (integrity check) and a 953 local alert function used to monitor correct operation and to flag any event that could have a critical 954 impact on its operation.

For example: Verification at startup that the code has not been modified, verification of the signature atstartup

958

955

¹⁹ https://www.ssi.gouv.fr/administration/guide/recommandations-de-securite-relatives-aux-reseaux-wifi/

²⁰ https://www.ssi.gouv.fr/guide/cryptographie-les-regles-du-rgs/ (in French only)

959 [R30] The operating systems used within certain MDs should be kept up to date, so that they cannot 960 propagate viruses that exploit weaknesses in obsolete versions of these operating systems (as in the 961 case of Mirai21, ransomware, worms, etc.)

963 **[R31]** In the case of integration within another IS, it is suggested that the MD include an alert function 964 based on standard mechanisms that allow the HIS to monitor the correct operation of the MD, 965 connections to the device, and any event that could have a critical impact on its operation (software 966 update, modification of critical parameter, etc.).

In the case of MDs connected to a network in a healthcare setting, there is a need to evaluate the risk
 that the MD represents in terms of the HIS and conversely in terms of introducing a threat/vulnerability.
 The ASIP has developed a practical guide for connected devices in an HIS setting that lists the
 relevant security requirements²².

972 **[R32]** Data recovery solutions used to restore data, for example when swapping out equipment, may 973 be proposed.

OPERATION IN FAILSAFE MODE

977 [R33] Certain connected medical devices can have a (secure) failsafe mode to provide a data recovery
 978 function when resuming normal operation. Failsafe mode could be triggered when an attack is detected
 979 or when the effect of an attack is detected

For certain types of MD, continuity of service could be a requirement, particularly for devices that are worn or implanted (Pace maker for example). Mechanisms that guarantee the availability of critical functions can be put in place even when security is compromised or when a threat to integrity is identified.

985 **[R34]** The product documentation issued or made available to customers may include procedures for using the product in failsafe mode, particularly:

- 987 the functional scope in failsafe mode
- 988 any performance restrictions
- 989 the procedure for implementing failsafe mode
- 990 the procedure for resuming normal mode.
- 991 There is scope to adapt these procedures to fit with the customer context.
- 993 It is suggested to plan:
- How to enter failsafe mode, i.e. what triggers this mode following a security alert or incorrect operation.
- 995 How to exit failsafe mode (via strong authentication of an authorised person, to be defined by the
 996 manufacturer)
- 997 998 999

992

962

971

974

²¹ Biggs, John, "Hackers release source code for a powerful DDoS app called Mirai"

²² http://esante.gouv.fr/sites/default/files/Guide_Pratique_Dispositif_Connecte.pdf (in French only)

1013 1014

1015

1016 1017

MD software development activity

CHOICE OF PROGRAMMING LANGUAGE

1018 [R35] If the choice of programming language is at the manufacturer's initiative, it should be justified and
1019 the coding rules should be specified in the developer's quality system and correspond to good practices
1020 in terms of quality and safety through the use of a validation system and regression testing.

1021 For example, a language that has a strong data typing mechanism helps to avoid some errors.

1022 The MD software development will need to comply with encoding rules that are checked automatically 1023 by way of continuous in-service inspection. This allows for automation of vulnerability detection. The 1024 aim is to produce software that is "secure by construction". Open source, proprietary or customised tools 1025 can be used. These tools should be able to check the properties described in recognised standards 1026 such as MISRA C/C++, CWE, SANS Top 25, CERT, OWASP, and so on.

VALIDATION METHODS

1029 [R36] It is recommended that the designer of the DM software specify the expected software functions.
1030 It could develop procedures and types of tests associated with each function (Requirement Based
1031 Testing, Code Analysis).

1032 When running the tests, it is proposed to measure the structural coverage of the code, and justification
1033 must be provided for all lines of code not covered by the tests. Dead code (code that is not specified
1034 and not testable) should be deleted.

1035 1036

1050

1051

1027

1028

SECURE STARTUP AND INTEGRITY MEMORIES AND SENSITIVE DATA

1037 **[R37]** The connected medical devices should have a function that can check the integrity and 1038 authenticity of the device's software and sensitive data both at startup and during its operation. The 1039 medical device should have a function to display the latest version of the software being used and the 1040 sensitive data. This also applies during the update process.

1042 **[R38]** It is recommended that the connected medical device system provide an interface used to supply 1043 the configuration of the connected medical device system and its operating status. The devices 1044 broadcast information on the network about their own configuration in line with the SNMP standard 1045 (simple network management protocol). This is a communication protocol used by network 1046 administrators to manage the devices on the network, and to monitor and diagnose hardware and 1047 network problems remotely. This is, however, advisable to use a recent secure version of the SNMP 1048 protocol (the use of older versions is likely to introduce serious vulnerabilities).

MD PROTECTION MECHANISM

1052 **[R39]** MD self-monitoring includes setting up a self-test mechanism that is run at startup and during 1053 medical device operation. The principle would be to provide for integrity checks at the appropriate time 1054 and as often as possible, which will depend on the type of DMIL concerned. 1055

- 1056 Example:
- 1057 Firmware integrity checks (Secure boot) performed at startup
- 1058 Memory integrity check during each access to permanent storage (NVM, mass storage)
- 1059 Self-monitoring of the integrity of the software produced at each start or activation, for example
- 1060 Self-monitoring of hardware integrity performed at startup
- 1061 Auto monitoring of the DM battery

1062 **[R40]** The use of attack sensors (light, temperature change, etc.) will detect anomalies in the event of 1063 an attack. If an anomaly is detected, the MD automatically switches from standard operating mode to a 1064 safe failsafe mode.

For example: secure integrated circuits equipped with driver sensors with degraded mode in case of
 alert
 alert

DOCUMENTATION

1070 [R41] The documentation may cover the technical properties of all hardware and software components
 1071 (versions, operating system) that make up the medical device. This information should be accessible
 1072 either via an online user area or in paper format.

1074 According to the MDIS, it must specify in particular:

1075 - the properties of the administration workstation for the connected medical device: hardware properties,
 1076 operating system versions, middleware and drivers, peripheral devices, etc.

1077 - the properties of the workstations intended for user operations: hardware features, operating system
1078 versions, middleware and drivers, peripheral devices, etc.

- the specifications of the software, source code, executables and testing procedures and results.

Note: These recommendations are applicable to each phase of the MDIS life cycle.

SOFTWARE VERIFICATION / VALIDATION

[R42] It is recommended to apply appropriate verification methods and tools to ensure that there are no vulnerabilities in the software (secure memory management: library or primitive OS or HW, etc.). and to minimize the risk of anomalies appearing and ensure that the software complies with the specifications.
 (attack simulation, analysis tools)

[R43] The manufacturer is encouraged to submit his DM to a safety assessment process (e. g. CSPN or and ANSSI: Common criteria as proposed by ANSSI²³). This evaluation must be carried out before the medical device is placed on the market and then updated each time the medical device is overhauled.

PRODUCTION LAUCH AND VALIDATION PROCESS

1097 **[R44]** It is suggested to the manufacturer to provide a production launch checklist. It supplied system 1098 integrators with guidelines on security recommendations and requirements relating to integration of the 1099 DM within a health information system. This document is to be updated with each major release of the 1000 MD.

1101 It is proposed that the supplier and/or manufacturer undertakes to install only those software 1102 programmes that are necessary for the operation of the connected medical device. The supplier and/or 1103 manufacturer undertakes to enable only those services that are necessary for the operation of the 1104 connected medical device.

1106 **[R45]** An acceptance check system should have been put in place ahead of the integration of outsourced 1107 services (subcontractors, purchasing management, incorporation of SOUPs). To achieve this, the 1108 specifications should have been defined in advance and the integration of a new element will only be 1109 validated after verifying that it fully satisfies the specifications. It is suggested not to integrate external 1110 elements without carrying out the proper checks beforehand.

1111 *For example*, HSS libraries: identifying vulnerabilities in certain versions of HSS libraries, using tried 1112 and tested libraries for the integration of a SOUP.

1113

1105

1068

1069

1073

1079

1080 1081

1082

1083 1084

1089 1090

1091 1092

1093

1094

1095 1096

1114 **[R46]** As it is not feasible to ban data imports outright, certain actions may be implemented in order to 1115 manage the process. This also involves an acceptance check type approach. Data imports could:

²³ <u>https://www.ssi.gouv.fr/administration/produits-certifies/cspn/</u>

https://www.ssi.gouv.fr/en/certification/common-criteria-certification/

be an integral part of the manufacturer's risk analysis. *For example*, carrying out a risk assessment
related to the use of physical media that could destroy the system (USB Killer)

1118 - be controlled: the manufacturer must provide for a filtering system for data imported onto the MD

(safety of data imported onto the MD). For example, if using a USB key on a workstation connected to an MRI device, the data will need to be encrypted or a malicious code detection system will need to be put in place.



Initialisation – First use

1129

MANAGEMENT OF INITIAL PARAMETERS AND CONFIGURATIONS

[R47] It is proposed that the initial setup and configuration stages be planned and be consistent with the overall risk analysis performed at an earlier stage.

- The default passwords should be changed during the installation or at first login and should be userspecific.
- Widespread use of cryptographic keys should be provided for as appropriate to the environment of
 use. From as early as the design phase, simply apply the basic principle "one key, one use".
- 1134 It is possible to set up antivirus solutions provided that these do not hinder the correct operation of the
 1135 MD (provision is not applicable to AIMDs, for example).
- Updates must be planned as often as possible, particularly during the installation/initialisation phase.
 An initial update must be planned for MDs that might have been in storage for a long period between
- An initial update must be planned for MDs that might have been in storage for a long period betweendelivery and use.
- 1139 1140

1149

1150

1151

1152 1153

MD INTEGRITY PROTECTION DEVICE

1141 **[R48]** It is recommended to the manufacturer to provide the user with a list of precautions to take during 1142 the startup phase, depending on the type of installation and the type of MD in question. These 1143 precautions will be dependent on the number of connected systems, their usage, the network tree 1144 structure.

1145 *For example*, the precautions will be different for a single medical device connected to the IS network, 1146 as opposed to a medical device connected by server to a sub-network of the IS used to control the

hardware remotely, which itself is connected by the Internet to the remote maintenance system.

[R49] The MD should feature a mechanism to run integrity checks at startup and during updates as a minimum (e. g. Verification of update signatures).

INCLUDE SUITABILITY OF USE / CONSIDER THE END USER

1154 [R50] It is suggested to the manufacturer to put measures in place to counter threats and to include
1155 these in its development plan for suitability of use. The security measures may be adapted to suit
1156 users who are not security-aware.
1157

1158 **[R51]** Negligence and misuse are not the result of malicious acts, and yet the resulting impact can be 1159 similar to that of an attack. They can create vulnerabilities open to exploitation by hackers or simply 1160 affect the system availability.

1161 Examples

- Unintentionally modifying the settings for alarms and warning messages can have disastrous
 consequences on the quality of products, delivered services, the environment, the health or safety of
 individuals.
- Using a USB key to transfer data between isolated systems can lead to system unavailability if this
 key is carrying a virus.
- In both these cases, borne of real experience, the individuals involved did not intend to cause harm.And yet there was a clearly tangible impact on the system architecture.
- 1169 Such examples of negligence can be due to a lack of staff training and a lack of information on the 1170 relevant issues. It is therefore recommended to involve users in the security process. The software 1171 should be designed in terms of accessibility and ergonomics. There should then be an appropriate 1172 training plan.

1174 **[R52]** The manufacturer is advisable to consider the use of the MD in emergency situations, even in the event of a threat.

1176

- 1177 **[R53]** The service provisions necessary for the correct implementation of the device should be
- 1178 specified: user requirements in terms of training, installation, production launch, system operation
- 1179 support, assistance with drafting documents and setup support.
- 1180 Several user types can be recognised:
- 1181 The maintenance technician, who is not the end user, or a healthcare professional, or the 1182 manufacturer.
- 1183 The end users of the MD who will be using the equipment on a daily basis
- 1184 The user(s) with greater permissions who will be responsible for first-level support where the
- 1185 manufacturer is not present on site and will monitor any qualified changes (hardware or software).
- 1186 In practice, it is usually the onsite biomedical engineer who takes on this role. It is up to the 1187 manufacturer to provide for suitable, user-specific training.



Monitoring – post-market management

With technology advancing at a pace, it is not possible to identify from the outset all the vulnerabilities that a medical device may present during its life cycle. Post-market monitoring to identify new weaknesses is a vital proactive approach towards being able to react and to reduce patient risk.

MANAGING INCIDENTS AND CORRECTIVE ACTIONS

To recap, there are several ways of reporting IT security incidents in France.

1198 1199

1191 1192

1193

1194

1195 1196

1197

Portal	Incidents	Individual	Link
ANSM	Reporting incidents involving medical devices and <i>in vitro</i> diagnostic medical devices	Patient Healthcare professional Patient Healthcare professional Manufacturer / distributor	materiovigilance@ansm.sante.fr
French Ministry of Health and Solidarity	Reporting of adverse health events relating to healthcare products, everyday products and care procedures	Patient consumers or users	signalement-sante.gouv.fr
ASIP Santé (Shared Health Information Systems Agency)	Security incidents relating to IT or new technologies	Users	https://www.cyberveille- sante.gouv.fr/
ANSSI	Reporting a security flaw or vulnerability	Users	https://www.ssi.gouv.fr/en/

1200

In addition, the Cybersecurity Act explicitly requires manufacturers to set up a vulnerability monitoring 1201 system. In addition, as part of the certification of medical devices, each manufacturer must propose a 1202 1203 vulnerability registration system.

1204

1205 **[R54]** The new MD and IVDMD regulations set out the prerogatives for the reporting of serious incidents 1206 and field safety corrective actions. The following is detailed:

1207 "Manufacturers of devices made available on the Union market [...] shall report to the relevant competent authorities [...] the following respectively in Articles 87 and 82 of the DM and DMDIV Regulations: 1208

1209 1210

1212

1213

1214

1215

- a) Any serious incident involving devices made available on the Union market, except expected side-effects which are clearly documented in the product information and quantified in the 1211 technical documentation and are subject to trend reporting pursuant to Article 88;
 - b) Any field safety corrective action in respect of devices made available on the Union market, including any field safety corrective action undertaken in a third country in relation to a device which is also legally made available on the Union market, if the reason for the field safety corrective action is not limited to the device made available in the third country."

1216 Manufacturers must therefore notify the ANSM of any incident or risk of incident concerning a medical 1217 device or in vitro diagnostic medical device. All details required to investigate the case also need to be 1218 provided: responses to additional questions within the given timeframe, and final report within 60 days. 1219 The report must contain an analysis that provides proof that the measures taken are appropriate or to justify the absence of such measures (causal analysis, frequency, etc.). 1220

The reporting forms and procedures (MEDDEV) are available on the ANSM website²⁴. This entails a 1221 1222 continual process of gathering, recording, identifying, processing, assessing and investigating incidents 1223 or adverse effects relating to the use of healthcare products. The aim is to provide oversight of the safe use of these products and to prevent all risks relating to their use through implementation of corrective 1224 1225 and/or preventive actions.

[[]R55] Analyse all incidents involving the medical device that are reported by users.

²⁴ https://www.ansm.sante.fr/Declarer-un-effet-indesirable/Votre-declaration-concerne-un-dispositifmedical/Votre-declaration-concerne-un-dispositif-medical/(offset)/0 (in French only)

1229 [R56] Provide permanent and prospective monitoring of vulnerabilities related to the technologies
1230 embedded in the products. All incidents must be catalogued. This monitoring is needed in order to set
1231 up corrective actions.

1232 **[R57]** When the manufacturer is aware of a risk of incident (identification of a vulnerability and/or 1233 threat), there is always a risk that this vulnerability can be exploited. Using a monitoring system to 1234 anticipate this risk seems essential.

1235 Manufacturers should be aware of all identified vulnerabilities and implement corrective measures 1236 without delay.

For example, a process for managing anomalies in SOUPs must be effective in order to rectify the vulnerabilities published by the SOUP editors (standard 62304).

METHODS FOR SOFTWARE UPDATES / MAINTENANCE

[R58] It is recommended to set up a secure update function for the software that will ensure its authenticity and integrity. The individuals involved in the update procedures should be clearly identified. Their roles are defined. Strong authentication during the update process is strongly recommended.

WHAT TO DO IN THE EVENT OF A SECUTITY ALERT

In the event of an attack, the user will be the first to act. However, the manufacturer is advisable to provide a documented action plan so that the user knows how to respond to an alert message.

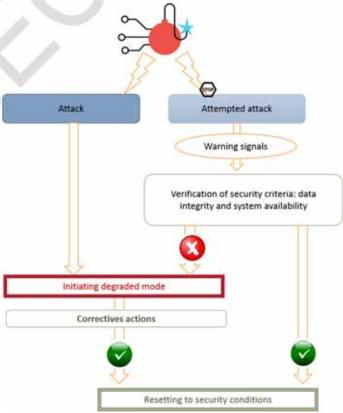
[R59] Following an attack or attempted attack, the MD must fulfil the safety criteria. Four aspects should be taken into consideration:

- Ensure the safe operation of the MD for the patient (or for the healthcare facility's IS)
- 12562. Ensure the availability of the MD; this involves setting1257up a failsafe mode or isolating the system.
- 1258 3. Check the integrity and confidentiality of the MD data
 1259 (verifying pre/post-attack consistency ensures that
 1260 data integrity is maintained).
- 1261 4. Inform the user

1262 Triggering a warning signal will in turn trigger the failsafe 1263 mode. This is a minimal mode of operation that 1264 guarantees patient security. Failsafe mode continues to 1265 operate until corrective actions can be implemented, 1266 after which the device can return to secure operation.

1268 The manufacturer should set out a business continuity 1269 plan (BCP) to ensure that information remains available 1270 regardless of what issues are encountered. It should also 1271 provide for a disaster recovery plan following an incident. 1272

1273 For example: insulin pumps in case of an attack,1274 activation of an autonomous operating mode (pre-1275 programmed flow rate) with an alert.



1276 1277

1267

1228

1239

1240 1241 1242

1243

1244

1245

1246 1247 1248

1249

1250 1251

1252

1253 1254

1255

1282

End of life for the MD software

1283 Different situations can bring about the end of life of a software programme:

- 1284 The software is no longer intended for use (statement of requirements)
- 1285 Migration of data to another media or another MD is necessary; migration to a more efficient or more
 1286 recent system
- 1287 The software and/or hardware becomes obsolete in terms of upgrade options, capacity, settings,
 1288 automated modifications, etc.
- 1289 If the software of the MDIS is obsolete, i.e. it cannot be replaced or updated, the entire MD is deemed 1290 to be obsolete.
- 1291 1292 1293

1294

1306

1307 1308

1317

1318

1319

END OF LIFE OF THIRD-PARTY COMPONENTS OF THE MD (OPERATING SYSTEMS, DATABASES, COTS, ETC.)

1295 **[R60]** The end of "life" of the software and physical components of the MD should be considered as 1296 early as the design phase. This involves end-of-medium management for the third-party software 1297 (COTS) used in the MD. The manufacturer is advisable to guarantee its media in the long term.

MD manufacturers should anticipate an end-of-medium approach for the third-party software used within
 their products.

For example, if the operating system providing for use of the medical device software is Windows XP, there should have been a plan in place, from as early as the design phase, for when Windows XP becomes obsolete. Given that the average lifetime of an operating system is six to eight years (creation, maintenance, end of maintenance), the issue of updating the operating system will need to be addressed if the MDs have an expected lifetime of ten years.

MANAGING THE END OF LIFE OF THE MD DATA

[R61] Before erasing any data, and depending on the type of MD and its usage, it may be necessary to transfer the data off of the MD and recover it for storage or for reuse. The procedure for extracting the data to another system should be secure. In accordance with the GDPR²⁵, the right to data portability is a baseline principle.

Data transfer (virtual or onto hardware) is a potential point of vulnerability. It should therefore be carried
out in secure conditions. This calls for the implementation of a procedure for data portability and for
good practice in terms of cryptography.

[R62] When using a DM, sensitive data can be stored on different hardware media (e.g. hard disks, magnetic tapes, USB keys, CD, DVD, etc.) or on a remote server.

1320 It is suggested to the supplier to implement functions for secure data erasure in accordance with current
1321 good practice requirements (For example: Full encryption of storage media).
1322

The deletion of data from a medium poses difficulties in its implementation. Full encryption of storage media enhances the security of this type of procedure. In the short term, it is sufficient to "forget" the key used to encrypt the data on the storage medium, which represents only a few bytes. To protect against longer-term cryptographic advances, the usual overload erasure procedures will still be applied," seems clearer to me.

²⁵ https://www.ssi.gouv.fr/uploads/2014/11/RGS_v-2-0_Corps_du_texte.pdf;

http://references.modernisation.gouv.fr/sites/default/files/RGS_fonction_de_securite_Confidentialite_V2_3.pdf; http://references.modernisation.gouv.fr/sites/default/files/RGS_PC-Type_Confidentialite_V2_3.pdf

1336

[R63] Compliance with Article L1111-8 of the Public Health Code, relating to data hosts, is a mandatory basis. In addition, if necessary, the manufacturer could rely on the SecNumCloud ²⁶.

HARDWARE

[R64] Once the data held on the MD has been managed, in other words once it has been erased or transferred, the next step is the secure recycling of the hardware.

1337 The French National Cybersecurity Agency (ANSSI) has also published recommendations for the erasure of magnetic (hard disks or magnetic tapes) and non-magnetic storage media (such as USB 1338 keys or SD cards) that previously contained sensitive information (references nº 1 and 2): 1339 1340

- Recommendation: "Erasure of mass storage media" -
- Guide: "TECHNICAL GUIDE for the confidentiality of data stored on hard disk drives for recycling 1341 -1342 or export"
- 1343

²⁶ L.1111-8 of the French Public Health Code; esante.gouv.fr > Services heading > Hébergement des données de santé (in French)

1344		BIBLIOGRAPHY
1345		
1346		
1347	٠	ANSM. REALISATION D'UNE ETUDE SUR LA SECURITE DES LOGICIELS. 2015
1348	•	ANSSI. MAITRISER LA SSI POUR LES SYSTEMES INDUSTRIELS. VERSION 1.0 JUIN 2012.
1349	•	ANSSI. REFERENTIEL GENERAL DE SECURITE LISTE DES DOCUMENTS CONSTITUTIFS.
1350	•	BSI. CYBERSECURITE DES DISPOSITIFS MEDICAUX RICHAR PIGGIN 2017
1351	•	Collectif RSSI et ingenieurs biomedicaux des Etablissements de sante Exigences de
1352	•	SECURITE DES SYSTEMES D'INFORMATION POUR LES EQUIPEMENTS BIOMEDICAUX
1353	•	Collectif RSSI et ingenieurs biomedicaux des Etablissements de sante Exigences de
1354	•	SECURITE DES SYSTEMES D'INFORMATION POUR LES EQUIPEMENTS BIOMEDICAUX DES
1355		ETABLISSEMENTS DE SANTE
1356		DGA. REFERENTIEL D'EXIGENCES D'INGENIERIE DES LOGICIELS ET COMPOSANTS ELECTRONIQUES
1357	•	COMPLEXES POUR LA PRISE EN COMPTE DE LA SURETE DE FONCTIONNEMENT
1358	•	DGOS. CONNAITRE VOS RISQUES POUR MIEUX Y FAIRE FACE EDITION 2017
1359		DGOS. INTRODUCTION A LA SECURITE DES SI EN ETS DE SANTE NOVEMBRE 2013
1360		
	•	DGRIS. EVOLUTIONS DE LA CYBERSECURITE: CONTRAINTES, FACTEURS, VARIABLES JUIN 2015 FDA Workshop, Anura Fernando principal engineer norms. Establishing a baseline of
1361	•	
1362		CYBERSECURITY HYGIENE. FDA.GOV.
1363	•	FDA. CONTENT OF PREMARKET CYBERSECURITY. 2014.
1364	•	FDA. CYBERSECURITY FOR NETWORKED MEDICAL DEVICES CONTAINING OFF-THE-SHELF (OTS)
1365		SOFTWARE. 2005.
1366	•	FDA. POSTMARKED MANAGEMENT OF CYBERSECURITY IN MEDICAL DEVICES. 2016.
1367	•	ISO, INTERNATIONAL ORGANIZATION FOR STANDARDIZATION. NF EN ISO 14971 DISPOSITIFS
1368		MEDICAUX APPLICATION DE LA GESTION DES RISQUES AUX DISPOSITIFS MEDICAUX.
1369	•	LNE. CYBERSECURITE DES DISPOSITIFS MEDICAUX: PANORAMA DE LA REGLEMENTATION EN VIGUEUR
1370		LETTRE D'INFORMATION
1371	٠	MCCARTHY TETRAULT. GESTION DES RISQUES LIES A LA CYBERSECURITE VERSION 3 JANVIER 2017
1372	•	PARLEMENT ET CONSEIL EUROPEEN. RGPD REGLEMENT (UE) 2016/679 DU 27 AVRIL 2016
1373		RELATIF A LA PROTECTION DES PERSONNES PHYSIQUES A L'EGARD DU TRAITEMENT DES DONNEES A
1374		CARACTERE PERSONNEL ET A LA LIBRE CIRCULATION DE CES DONNEES. 2016.
1375	٠	PARLEMENT ET CONSEIL EUROPÉEN. REGLEMENT (UE) 2017/745 DU 5 AVRIL 2017 RELATIF
1376		AUX DISPOSITIFS MEDICAUX. 2017.
1377	٠	PGSSIS, ASIP SANTE. GUIDE PRATIQUE REGLES POUR LES DISPOSITIFS MEDICAUX CONNECTES
1378		D'UN SYSTEME D'INFORMATION DE SANTE. NOVEMBRE 2013.
1379	٠	PGSSIS, ASIP SANTE. REFERENTIEL QUALITE HOPITAL NUMERIQUE. VERSION 1.1 OCTOBRE
1380		2015.
1381	٠	REV MED SUISSE. CYBERSECURITE DES DISPOSITIFS MEDICAUX : POINT SUR LA MENACE REELLE ET
1382		ROLE DU CORPS MEDICAL 2016
1383	٠	SANTE, ASIP. GUIDE PRATIQUE SPECIFIQUE A LA DESTRUCTION DE DONNEES LORS DU TRANSFERT
1384		DE MATERIELS INFORMATIQUES DES SYSTEMES D'INFORMATION DE SANTE (SIS)
1385	٠	SANTE, ASIP POLITIQUE GENERALE DE SECURITE DES SYSTEMES D'INFORMATION DE SANTE
1386		(PGSSIS) DECEMBRE 2014 V1.0. 2014.
1387	•	SANTE, ASIP. REGLES POUR LES INTERVENTIONS A DISTANCE SUR LES SYSTEMES D'INFORMATION DE
1388		SANTE. DECEMBRE 2014 V1.0.
1389		
1390		
1391		
1392		
1393		
1394		
1395		
1396		
1397		
1398		

1399		ANNEXE 1
1400 1401		
1402		List of institutions
1403 1404		
1405		
1406 1407	•	ANSM : AGENCE NATIONALE DE SECURITE DU MEDICAMENT ET DES PRODUITS DE SANTE O HTTPS://ANSM.SANTE.FR/
1407	٠	ANSSI : AGENCE NATIONALE DE LA SECURITE DES SYSTEMES D'INFORMATION
1409		O HTTPS://WWW.SSI.GOUV.FR/
1410 1411	•	ASIP SANTE : AGENCE FRANÇAISE DE LA SANTE NUMERIQUE 0 HTTP://ESANTE.GOUV.FR/
1412	•	CNIL : COMMISSION NATIONALE DE L'INFORMATION ET DES LIBERTES
1413 1414		 HTTPS://WWW.CNIL.FR/FR DGOS : Direction Generale de l'Offre de soins
1415		 HTTPS://SOLIDARITES-SANTE.GOUV.FR/MINISTERE/
1416		ORGANISATION/DIRECTIONS/ARTICLE/DGOS-DIRECTION-GENERALE-DE-L-OFFRE-DE-SOINS
1417 1418	•	DSSIS : DELEGATION A LA STRATEGIE DES SYSTEMES D'INFORMATION DE SANTE O HTTPS://SOLIDARITES-SANTE.GOUV.FR/MINISTERE/
1419		ORGANISATION/DIRECTIONS/ARTICLE/DSSIS-DELEGATION-A-LA-STRATEGIE-DES-SYSTEMES-D-
1420 1421		INFORMATION-DE-SANTE
1422		
1423 1424		
1424		
1426		
1427 1428		
1429		
1430		
1431 1432		
1433		
1434 1435		
1436		
1437 1438		
1430		
1440		
1441 1442		
1443		
1444 1445		
1446		
1447		
1448 1449		
1450		
1451 1452		
1452		
1454		
1455 1456		
1457		

Standards and regulatory texts

	France	Europe / International
Non- MD	PGSSIS: Rules for the remote maintenance of health information systems PGSSIS - Guide to management of mobile terminals French National Authority for Health (HAS) Guidelines on Connected Objects (GT28) Cybersecurity France label? French decree no. 2016-1214 (duty to report serious incidents regarding IS security) ANSSI: Cybersecurity requirements for industrial system integration and maintenance service providers (March 2016) ANSSI: Controlling IS security for industrial systems (June 2012) ANSSI: Référentiel Général sur la Sécurité (General Security Framework) ASIP Santé: Référentiel Qualité Hôpital Numérique (Digital Hospital Quality Guidelines)	ITU (International Telecommunication Union) Global Cybersecurity Agenda (GCA) Framework for Improving Critical Infrastructure Cybersecurity – NIST (National Institute of Standards and Technology) ISO 27032: Information Technology - Security Techniques - Guidelines for cybersecurity ISO/IEC 27000: Information Technology - Security Techniques - Information security management systems - Overview and vocabula ISO/IEC 27005: Information Technology - Security Techniques - Information security management ISO 27001: Information Technology - Security Techniques - Information security risk management ISO 27001: Information security management (system, not product) ISO 27018: Code of practice for protection of personally identifiable information (PII) in public clouds acting as PII processors. ENISA BS EN 50159 - Railway applications - Communication, signalling and processing systems - Safety-related communications and information exchange between systems. Local and metropolitan area networks. Common specifications - Part 3: Media access control (MAC) bridges Access control: Protocol IEEE 802.1X - Port-Based Network
MD	PGSSIS - Guide to connected devices within a Health Information System (but in a hospital context, excluding outpatients, and cybersecurity forms part of the scope, but not uniquely) IS security requirements for biomedical equipment in healthcare establishments (collective of IS security managers and biomedical engineers in healthcare establishments) (addressed to healthcare establishments, recommendations for cooperation between IS security managers and Biomedical Engineers) Study on the security of MD software: analysis of the regulatory completeness of standard BS EN 62304 and ANSM Recommendations for reinforcing the security aspects of this standard (aspects not currently included in the 62304 standard)	MD Regulation EU 2017/745 ISO/TR 11633: Health informatics - Information security management for remote maintenance of medical devices and medical information systems BS EN ISO 14971: Application of risk management to medical devices ISO 62366 – Application of usability engineering to medical devices BS EN 60601-1 (requirements for incorporation of an MD into an IT network) Art 14:13 IMDRF SaMD FDA: Guidance for the content of Premarket submissions for management of Cybersecurity in medical devices Oct 2nd, 2014 FDA: Postmarket Management of Cybersecurity in Medical Devices FDA: Cybersecurity for Networked Medical Devices Containing Off-the-Shelf (OTS) Software (2005) IEEE Canada: Building Code for Medical Devices of the 21st Centur – CyberLex / Recos de Société Savante BS EN 62304: Medical device software - Software life-cycle processes BS EN 80001: Application of risk management for IT networks incorporating medical devices Building code for MD software security – IEEE (Institute of Electrical and Electronic Engineers)

ANNEXE 2

1471	ANNEXE 3
1472 1473	
1474	Summary table - Recommendations
1475 1476	
1477	
1478	

Risk analysis dentify Critical assets to be protected As a minimum: firmware, medical configuration, cryptographic keys, event log, patient data	INDEX [R1]	Define vulnerabilities and associated risks Confidentiality = C Availability = D Integrity = I Auditability = A		RECOMMENDATIONS > Propose protection systems	Examples References ↓ (UE) 2017/745 (UE) 2017/746 ISO NF 14971:2013
⇒		Ų		\downarrow	
Recommendations	Nb	Security objectives		Measures	Examples References
	[R2]	DIC	PREVENT	Ban security by obscurity Security must not rely on the key or the source code being secret	E.g. Transparency in terms of process and design of cryptographic primitives
	[R3]	DI	PREVENT LIMIT	Process of segmenting the software and making the security aspect of the MDIS less complex:	
GENERAL PROVISIONS	[R4]	1	PREVENT LIMIT	Establish a policy for managing purchasing and software components Validation process: Acceptance check	Justify the use of a SOUP and perform validation texts prior to incorporation
-	[R5]	1	BLOCK REPARER	Retain the setup of successive versions Plan remedial action	Firmware update
	[R6]	CDIA	PREVENT BLOCK	Apply the principle of least privilege	Access to a device via an authentication badge defining the associated rights and privileges.
ONTEXT OF USE OF THE MD	[R7]	CDIA	PREVENT	Plan the intended usage	MDIS used in an emergency situation
	[R8]	CDIA	PREVENT	Plan the environment of use	e.g. MDIS used at the patient's home
ACCESS CONTROL	[R9]	CDIA	PREVENT BLOCK LIMIT	Define the roles and permissions of stakeholders / users	Set up user profiles Ref. CNIL, PGSSI -Identify who is able to access the system
MANAGING	[R10]	CDIA	LIMIT	Restrict access using authentication	Authentication of a sent or received message
AUTHENTICATIONS	[R11]	CDIA	PREVENT	Provide for authentication according to the context of use	Pre-authentication
HOSTING	[R12]	CDI	PREVENT	Set out minimum requirements for hosting	See HDS regulations, NIS Directive
ENVIRONMENT OF USE	[R13]	DI	LIMIT	Minimise the number of hypotheses within the environment	Process for checking the authenticity and integrity of the firmware during updates
ENVIKONMENT OF USE	[R14]	DI	PREVENT	Do not hinder or impede the application of security requirements within the MD software's operating environment	

	[R15]	CDI	PREVENT LIMIT BLOCK	Define compatibilities between software and hardware	Unsecured operation on a new version is not acceptable
	[R16]	CDI	PREVENT	Safeguard the interface with the environment of use	Physical access, data encryption, network partitioning, anti-virus
L	[R17]	1	PREVENT	Use of security systems that are able to detect threats	
L	[R18]		PREVENT	Use of security systems that are able to block threats	Dedicated memory segments
	[R19]	DI	PREVENT LIMIT	Use of partitioning mechanism – Block chains	Establish a cartography of data streams; filter the data streams using a firewall
PHYSICAL SECURITY	[R20]	DI	PREVENT	Introduce measures to guarantee the physical security of the device	Protection of access to a maintenance port for medical equipment
	[R21]	DIC	PREVENT	Have an exhaustive matrix of network data streams	
[[R22]	DIC	PREVENT	Provide for security measures to filter the data exchanged on the networks	
MD CONNECTED TO A	[R23]	DIC	PREVENT	Secure the Wi-Fi access	
NETWORK	[R24]	DI	PREVENT	Provide for the possibility of isolating the network system	
	[R25]	ICP	PREVENT	Maintain security via a VPN	In the case of a DMIL used in a patient's home, use of a VPN between the DMIL at home and the data exchanged with the hospital
	[R26]	DIC	PREVENT	Provide for secure communications	
TRACEABILITY AND LOGS	[R27]	A	PREVENT	Provide for a local event log function	
	[R28]	DI	PREVENT	Document the implementation methods for the log function	
PROVIDE FOR MONITORING	[R29]	DI	PREVENT	Provide for a self-monitoring function	Verification of the signature at startup
DURING THE MD OPERATION	[R30]	DI	PREVENT	Plan to update the operating system	
Γ	[R31]	DI	PREVENT	Provide for a local alert function	
Γ	[R32]	DI	PREVENT	Provide for data recovery solutions	
OPERATION IN FAILSAFE	[R33]	DI	PREVENT	Develop a secure failsafe mode	
MODE	[R34]	DI	PREVENT	Document the procedure for using the MDIS in failsafe mode	
CHOICE OF PROGRAMMING	[R35]	DI	PREVENT	Justify the choice of language (set up a quality system)	
LANGUAGE	[R36]	DI	PREVENT	Provide for validation testing procedures	Code analysis
SECURE STARTUP AND INTEGRITY OF MEMORIES	[R37]	DI	PREVENT LIMIT BLOCK	Provide for a system check process at startup and during operation	
AND SENSITIVE DATA	[R38]	DI	PREVENT	Provide for an interface specifying the system configuration	
ID PROTECTION MECHANISM	[R39]	DI	PREVENT LIMIT BLOCK	Provide for a self-test process at startup and during operation	Firmware integrity checks (Secure boot) performed at startup
L	[R40]	DI	PREVENT	Use of attack detection sensors	
DOCUMENTATION	[R41]	DI	PREVENT	Identify the full technical properties of the MDIS	
SOFTWARE VERIFICATION/	[R42]	DIA	PREVENT	Set up a verification system	Attack simulation
VALIDATION	[R43]	DI	PREVENT LIMIT BLOCK	Provide for an interface specifying the system configuration	
PRODUCTION LAUNCH AND VALIDATION PROCESS	[R44]	DI	PREVENT	Provide for a self-test process at startup and during operation	Firmware integrity checks (Secure boot) performed at startup

	[R45]	DI	PREVENT LIMIT BLOCK	Use of attack detection sensors	
	[R46]	DI	PREVENT LIMIT BLOCK	Identify the full technical properties of the MDIS	
MANAGE INITIAL PARAMETERS AND CONFIGURATIONS	[R47]	ICA	LIMIT BLOCK	Set up a verification system	Attack simulation
MD INTEGRITY PROTECTION DEVICE	[R48]	CDIA	PREVENT LIMIT BLOCK	Provide for an interface specifying the system configuration	
	[R49]	DIC	PREVENT LIMIT	Provide for a self-test process at startup and during operation	Firmware integrity checks (Secure boot) performed at startup
	[R50]	CDIA	PREVENT LIMIT BLOCK	Use of attack detection sensors	
INCLUDE SUITABILITY OF USE	[R51]	DI	PREVENT LIMIT BLOCK	Anticipate user negligence	
USE	[R52]	DI	PREVENT LIMIT BLOCK	Provide the use of the MDIS in emergency situations	
F	[R53]	CDIA	PREVENT	Set up service provisions that guarantee compliant usage of the MDIS	
MANAGING INCIDENTS AND	[R54]	DIA	PREVENT	Set up an incident reporting system	
CORRECTIVE ACTIONS	[R55]	DIA	PREVENT	Provide for an incident analysis unit	
	[R56]	DIA	PREVENT	Ensure permanent and prospective monitoring of vulnerabilities related to the technologies embedded in the products	
F	[R57]	DIA	PREVENT	Set up a monitoring system	
METHODS FOR SOFTWARE UPDATES / MAINTENANCE	[R58]	DCIA	PREVENT LIMIT BLOCK	Set up a secure update function for the software	
WHAT TO DO IN THE EVENT OF A SECURITY ALERT	[R59]	DCIA	PREVENT LIMIT BLOCK	Provide for a response procedure in the event of an attack	
END OF LIFE OF THIRD- ARTY COMPONENTS OF THE MD	[R60]	DI	PREVENT LIMIT BLOCK	Anticipate the end-of-medium approach for the third-party software	
	[R61]	ICP	PREVENT	Provide for a procedure for extracting the data to another system	
END OF LIFE OF MD DATA	[R62]	С	PREVENT	Implement security functions for erasing the data	Full encryption of storage media
	[R63]	DIC	PREVENT	Meet the requirements applicable to cloud service providers	
HARDWARE	[R64]	С	PREVENT	Provide for a hardware recycling process	

143/147, boulevard Anatole France F-93285 Saint-Denis Cedex Tél. : +33 (0) 1 55 87 30 00 (m) ♥ @ansm

ansm.sante.fr